
## Eggles Learn to Fly

a game to review your Level 3 words



## Edgles Learn to Fly a game to review your Level 3 words

This activity is designed to review words learned in *All About Reading* Level 3. You'll find blank eaglet strips on page 7 of this activity. You can write in your own review words to customize your student's review.

## **Instructions**

- 1. Print pages 3-8 of this activity (double-sided). Your student may color the eagles and nest, if desired.
- 2. Cut two slits on page 4 as indicated by the dotted lines. Cut apart the word strips. Tape the ends of three of the strips to make one long strip. Repeat with the remaining strips.
- 3. Take one of the word strips and weave it through the slits. A word and an eaglet will appear in the nest, as shown below.




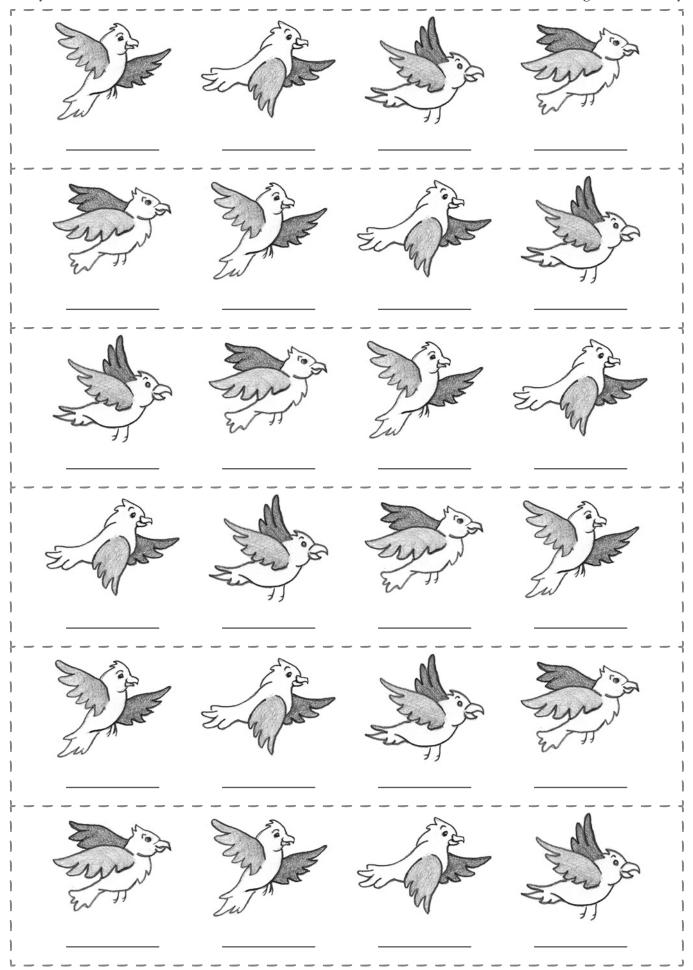
- 4. Pull the strip from the right so that one word is revealed at a time. Have your student read the word aloud and then pull the strip to reveal the next word.
- 5. Continue until all the eaglets on the word strips have flown out of the nest.

See All About® Reading Level 4 for more great activities!



Lesson 1 – Eagles Learn to Fly







## We hope you enjoyed this All About® Reading activity

All About Reading is a fun and engaging program that starts with essential pre-reading skills and continues on to teach all five key components of reading. It contains everything your student needs to become a fluent reader for life!

- Multisensory Orton-Gillingham approach
- Lightly scripted, "open and go" lesson plans
- Mastery-based with no gaps
- Suitable for all ages and learning styles
- 100% guarantee and lifetime support

